

## PLATINUM SMART-HEAT<sup>TM</sup> ELECTRIC II

White

Colours Black



# Comfort without compromise...

The Platinum Smart-Heat<sup>™</sup> Electric excels in efficiency, packing profound performance into a sleek package to suit high-end, style-centric settings. Designed specifically with low-clearance, semi-enclosed and aesthetically-focused spaces in mind, this heater minimizes light emission to blend seamlessly into rooflines with the aid of recess kits or stylishly mount to a number of other surfaces.





AU0717PE



## FEATURES

#### **Tinted Glass-Ceramic Screen**

The Platinum's signature screen spreads comfort evenly across an area while minimizing light emission

#### Slim-line Design

Wall, ceiling and flushmounting options allow subtle placement of this compact heater practically anywhere!

#### **Subtle Aesthetics**

Elegantly understated to create comfort while blending into the environment

#### **Precise Directional Heating**

Accurately alter coverage through simple bracket adjustment

#### Ultra-Durable Design

Stainless steel construction ensures reliable heating for years to come

#### **Tight Space Specialist**

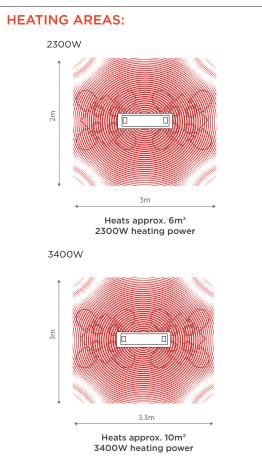
Minimal vertical clearance requirements and a multitude of mounting options offers versatility to a variety of enclosed outdoor areas

#### Ease Of Use

Single switch activation and smart control compatibility creates set-and-forget simplicity

#### Wireless Control Capabilities

Genuine wireless control accessories allow seamless integration of remote heating output adjustment

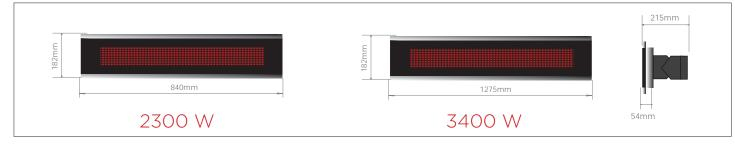


PLATINUM

SMART-HEAT<sup>™</sup> ELECTRIC

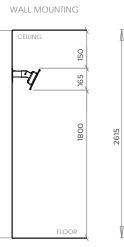
\*Heat area dependent on ambient temperature and wind. Optimum conditions experienced at approx 15.5°C & in a low wind covered environment .

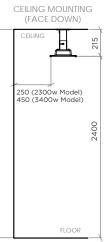
### DIMENSIONS



SPECIFICATIONS:		
Model	Platinum Smart-Heat™ Electric II	
Part no.	2620240	2620245
Heat Output (Watts)	2300W	3400W
Approximate area heated (m <sup>2</sup> )	6 m <sup>2</sup>	10 m <sup>2</sup>
Electrical connection	220-240V - A.C. - 50/60Hz - 9.6A	220-240V - A.C. - 50/60Hz - 14.2A
Dimension (WxDxH mm)	840 x 182 x 54 mm	1275 x 182 x 54 mm
Min. distance to combustible materials <sup>2</sup>	Side: 250 mm	Side: 450 mm
Mounting height requirement to ground <sup>3</sup>	Wall Mount: 1800 mm, Ceiling Mount: 2400 mm	
Weight (kg)	7.5 kg	10 kg
Finish	Brushed stainless steel 304	
Approval	Global-Mark GMA-103279-EA-001	
<sup>1</sup> Must only be installed by a licensed technician. Must complete "Pre-Installation Checklist" before installing <sup>2</sup> The temperature will not exceed 65°C above the ambient temperature at specified distances. Please consult material manufacturer for temperature ratings and suitability. Bromic Heating takes no responsibility for material compliance. <sup>3</sup> Installation must be performed in accordance with AS5601 installation code (or relevant standard) and must comply with any additional jurisdictional requirements. Bromic takes not responsibility for incorrect or non-compliant		







SMART-HEAT<sup>TM</sup>

installations

Australia Office

10 Phiney Place, Ingleburn Sydney, NSW 2565 Australia T: +61 2 9426 5222 W: bromic.com/heating-au E: info@bromic.com.au

**Europe Office** Weinauallee 19 02763 Zittau Germany

2115

TEL: +49 3583/5189885 W: bromic.com/heating-de E: info@bromic.de